Emerging Markets Corporate Bond Fund

INSTITUTIONAL CLASS ACCUMULATION SHARES

Fund Description

The Emerging Markets Corporate Bond Fund is an actively managed, diversified portfolio of fixed income securities issued by geographically diverse range of emerging market corporate entities. Assets are primarily denominated in U.S. dollars, but may also be in local currencies.

Potential Investor Benefits

This fund offers exposure to growing emerging market economies and an exciting opportunity set reflecting the evolution of emerging market debt.

Potential Fund Advantage

The fund's approach to investing in emerging markets infrastructure debt aims to provide diversification and enhance long-term returns.

Risk and Reward profile

Credit and Default Risk: A decline in the financial health of an issuer of a fixed income security can lead to an inability or unwillingness to repay a loan or meet a contractual obligation. This could cause the value of its bonds to fall or become worthless. Funds with high exposures to non-investment grade securities have a higher exposure to this risk. Currency Risk: Changes in exchange rates may cause the value of investments to decrease or increase. Derivatives and Counterparty Risk: The use of certain derivatives could result in the fund having a greater or more volatile exposure to the underlying assets and an increased exposure to counterparty risk. This may expose the fund to larger gains or losses associated with market movements or in relation to a trade counterparty being unable to meet its obligations. Emerging Markets Risk: Emerging markets, and especially frontier markets, generally carry greater political, legal, counterparty and operational risk. Investments in these markets may expose the fund to larger gains or losses. Liquidity Risk: Difficult market conditions could result in certain securities becoming hard to sell at a desired time and price. Interest Rate Risk: Changes in interest rates will usually result in the values of bond and other debt instruments moving in the opposite direction (e.g. a rise in interest rates likely leads to fall in bond prices). Mortgage Related and Other Asset Backed Securities, and may also be subject to prepayment risk and higher levels of credit and liquidity risk.

Key Facts

Bloomberg TickerPIMEMRGISINIE00B55FB454SedolB55FB45CUSIPG70984458Valoren10680752WKNA0YC5RInception Date12/11/2009Distribution-Unified Management Fee0.95% p.a.Fund TypeUCITSPortfolio ManagerMichal Bar, Mohit Mittal, Kofi BentsiTotal Net Assets152.5 (USD in Millions)Fund Base CurrencyUSDShare Class CurrencyUSD		Accumulation
SedolB55FB45CUSIPG70984458Valoren10680752WKNA0YC5RInception Date12/11/2009Distribution-Unified Management Fee0.95% p.a.Fund TypeUCITSPortfolio ManagerMichal Bar, Mohit Mittal, Kofi BentsiTotal Net Assets152.5 (USD in Millions)Fund Base CurrencyUSDShare ClassUSD	Bloomberg Ticker	PIMEMRG
CUSIPG70984458Valoren10680752WKNA0YC5RInception Date12/11/2009Distribution-Unified Management Fee0.95% p.a.Fund TypeUCITSPortfolio ManagerMichal Bar, Mohit Mittal, Kofi BentsiTotal Net Assets152.5 (USD in Millions)Fund Base CurrencyUSDShare ClassUSD	ISIN	IE00B55FB454
Valoren10680752WKNA0YC5RInception Date12/11/2009Distribution-Unified Management Fee0.95% p.a.Fund TypeUCITSPortfolio ManagerMichal Bar, Mohit Mittal, Kofi BentsiTotal Net Assets152.5 (USD in Millions)Fund Base CurrencyUSDShare ClassUSD	Sedol	B55FB45
WKNA0YC5RInception Date12/11/2009Distribution-Unified Management0.95% p.a.FeeUCITSFund TypeUCITSPortfolio ManagerMichal Bar, Mohit Mittal, Kofi BentsiTotal Net Assets152.5 (USD in Millions)Fund Base CurrencyUSDShare ClassUSD	CUSIP	G70984458
Inception Date12/11/2009Distribution-Unified Management Fee0.95% p.a.Fund TypeUCITSPortfolio ManagerMichal Bar, Mohit Mittal, Kofi BentsiTotal Net Assets152.5 (USD in Millions)Fund Base CurrencyUSDShare ClassUSD	Valoren	10680752
Distribution-Unified Management Fee0.95% p.a.Fund TypeUCITSPortfolio ManagerMichal Bar, Mohit Mittal, Kofi BentsiTotal Net Assets152.5 (USD in Millions)Fund Base CurrencyUSDShare ClassUSD	WKN	A0YC5R
Unified Management Fee0.95% p.a.Fund TypeUCITSPortfolio ManagerMichal Bar, Mohit Mittal, Kofi BentsiTotal Net Assets152.5 (USD in Millions)Fund Base CurrencyUSDShare ClassUSD	Inception Date	12/11/2009
Fee 0.95% p.a. Fund Type UCITS Portfolio Manager Michal Bar, Mohit Mittal, Kofi Bentsi Total Net Assets 152.5 (USD in Millions) Fund Base Currency USD Share Class USD	Distribution	-
Portfolio Manager Michal Bar, Mohit Mittal, Kofi Bentsi Total Net Assets 152.5 (USD in Millions) Fund Base Currency USD Share Class USD	v	0.95% p.a.
Total Net Assets 152.5 (USD in Millions) Fund Base Currency USD Share Class USD	Fund Type	UCITS
Fund Base Currency USD Share Class USD	Portfolio Manager	Michal Bar, Mohit Mittal, Kofi Bentsi
Share Class USD	Total Net Assets	152.5 (USD in Millions)
USD	Fund Base Currency	USD
	-	USD

ΡΙΜϹΟ

Marketing Communication

Accumulation

ESG Category Article 6 Funds: Article 6 funds do not have sustainable investment as its objective, nor do they promote environmental and/or social characteristics. While such funds integrate sustainability risks into its investment policy (as further outlined in the Prospectus) and this integration process forms part of the investment level due diligence of the fund, ESG information is not the sole or primary consideration for any investment decision with respect to the fund. ESG capabilities information provided are for informational purposes only. As the Fund is actively managed and does not promote environmental or social characteristics, the climate related holdings are not static and may vary considerably overtime.

MANAGER

PIMCO Global Advisors (Ireland) Limited

INVESTMENT ADVISOR

PIMCO LLC

For questions regarding the PIMCO Funds: Global Investors Series plc, please call +353 1 7769990. Retail investors should contact their Financial intermediary.

pimco.com

EMERGING MARKETS CORPORATE BOND FUND

ΡΙΜΟΟ

Past performance does not predict future results.

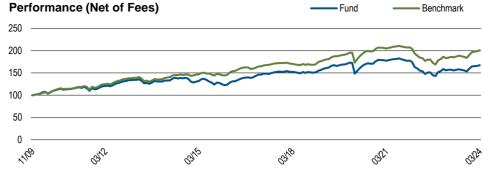


Chart shows performance from the first month-end, rebased to 100, for the oldest share class.

Fund Statistics

Effective Duration (yrs)	4.16
Benchmark Duration (yrs)	4.31
Current Yield (%)⊕	6.01
Estimated Yield to Maturity (%) \oplus	6.92
Average Coupon (%)	5.15
Effective Maturity (yrs)	5.92

Past performance does not predict future results.

Source: PIMCO

Performance (Net of Fees)	1 Mo.	3 Mos.	6 Mos.	1 Yr.	3 Yrs.	5 Yrs.	10 Yrs.	SI
Institutional, Acc (%)	1.08	1.69	7.68	6.73	-1.93	0.99	2.35	3.68
Benchmark (%)	0.93	2.20	7.86	8.79	-0.66	2.35	3.69	_

Past Performance is not a guarantee or reliable indicator of future results and no guarantee is being made that similar returns will be achieved in the future.

Past performance does not predict future results.									
Performance (Net of Fees)	Mar'2019-Mar'2020	Mar'2020-Mar'2021	Mar'2021-Mar'2022	Mar'2022-Mar'2023	Mar'2023-Mar'2024				
Institutional, Acc (%)	-7.00	19.74	-9.93	-1.87	6.73				
Benchmark (%)	-3.01	18.12	-7.91	-2.15	8.79				

The following information is additional to, and should be read only in conjunction with, the calendar year performance data presented below

Past performance does not predict future results.											
Calendar Year (Net of Fees)	2014	2015	2016	2017	2018	2019	2020	2021	2022	2023	YTD
Institutional, Acc (%)	-0.30	-4.73	13.14	8.92	-0.85	12.39	5.08	-0.72	-13.42	6.85	1.69
Benchmark (%)	5.70	1.18	10.43	7.89	-1.72	13.55	7.35	0.49	-12.92	8.53	2.20

The benchmark is the J.P. Morgan Corporate Emerging Markets Bond Index Diversified (CEMBI)

All periods longer than one year are annualised. SI is the performance since inception.

ABOUT THE BENCHMARK

The fund is considered to be actively managed in reference to the below benchmark as further outlined in the prospectus and key investor information document / key information document.

The J.P. Morgan Corporate Emerging Markets Bond Index Diversified (CEMBI) is a uniquely weighted version of the CEMBI index. It limits the weights of those index countries with larger corporate debt stocks by only including a specified portion of these countries eligible current face amounts of debt outstanding. The CEMBI Diversified results in well-distributed, more balanced weightings for countries included in the index. The countries covered in the CEMBI Diversified are identical to those covered by the CEMBI. It is not possible to invest directly in an unmanaged index.

Unless otherwise stated in the prospectus or in the relevant key investor information document/ key information document, the Fund is not managed against a particular benchmark or index, and any reference to a particular benchmark or index in this factsheet is made solely for risk or performance comparison purposes. ⁺

EMERGING MARKETS CORPORATE BOND FUND

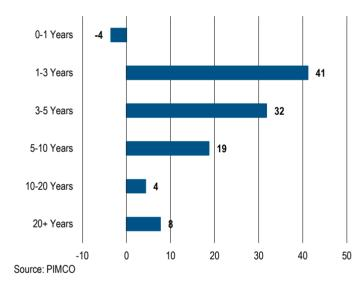
ΡΙΜΟΟ

Top 10 Holdings (%MV)*

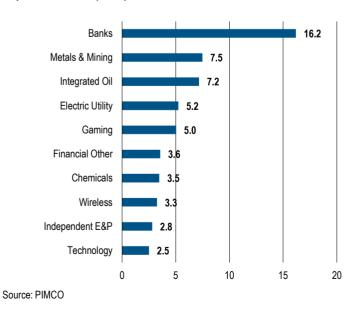
U S TREASURY BOND	4.2
FNMA TBA 5.0% FEB 30YR	1.3
TEVA PHARMACEUTICAL INDU SR UNSEC	1.3
NBK SPC LTD SR UNSEC 144A SOFR	1.2
BANCO SANTANDER MEXICO SR UNSEC REGS	1.1
ECOPETROL SA	1.1
SANDS CHINA LTD SR UNSEC	1.1
SASOL FINANCING USA LLC SR UNSEC	1.0
SAMBA FUNDING LTD SR UNSEC	1.0
ISRAEL ELECTRIC CORP LTD SEC *Top 10 holdings as of 31/12/2023, excluding derivatives.	1.0

Source: PIMCO

Maturity (%MV)

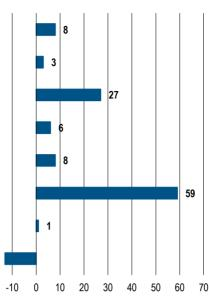


Top 10 Industries (%MV)

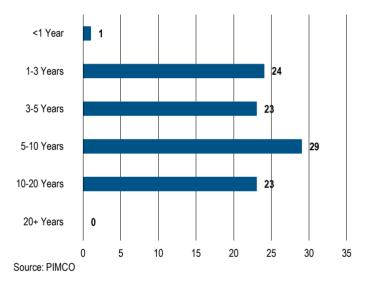


Sector Allocation (%MV)

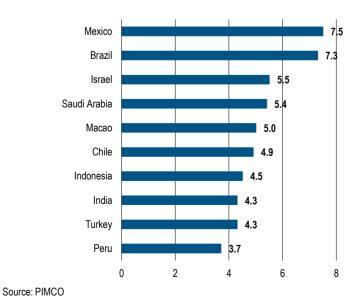




Duration (%DWE)



Top 10 Emerging Market Country Exposure (%MV)



pimco.com

PIMC ()

PIMCO.com PPIMCO calculates a Fund's Estimated Yield to Maturity by averaging the vield to maturity of each security held in the Fund on a market weighted basis. PIMCO sources each security's vield to maturity from PIMCO's Portfolio Analytics database, When not available in PIMCO's Portfolio Analytics database, PIMCO sources the security's vield to maturity from Bloomberg. When not available in either database, PIMCO will assign a vield to maturity for that security from a PIMCO market weighted basis. PIMCO sources the security's vield to maturity for that security from a PIMCO market based on prior data. The source data used in such circumstances is a static metric and PIMCO makes no representation as to the accuracy of the data for the purposes of calculating the Estimated Yield to Maturity. The Estimated Yield to Maturity is provided for illustrative purposes only and should not be relied upon as a primary basis for an investment decision and should not be interpreted as a guarantee or prediction of future performance of the Fund or the likely returns of any investment. "Where permitted by the investment decision and should not be interpreted as a guarantee or prediction of future to, convertibles, preferred, common stock, equity-related securities, and Yankee bonds." Net Other Short Duration Instruments includes securities and other instruments (except instruments tied to emerging markets by country of risk) with an effective duration less than one year and rated investment grade or higher or, if unrated, determined by PIMCO to be of comparable guality, commingled liquidity funds, uninvested cash, interest receivables, net unsetted trades, broker money, short duration derivatives offsets. With respect to certain categories of short duration securities, the Adviser reserves the discretion to require a minimum credit rating higher than investment grade for inclusion in this category. Derivatives Offsets includes offsets associated with investments in futures, swaps and other derivatives. Such offsets may be

Marketing Communication: This is a marketing communication. This is not a contractually binding document and its issuance is not mandated under any law or regulation of the European Union or the United Kingdom. This marketing communication does not include sufficient detail to enable the recipient to make an informed investment decision. Please refer to the Prospectus of the UCITS and to the KIID/KID before making any final investment decisions.

For professional use only: The services and products described in this communication are only available to professional clients as defined in the MiFiD II Directive 2014/65/EU Annex II Handbook and its implementation of local rules and as defined in the Financial Conduct Authoritys Handbook. This communication is not a public offer and individual investors should not rely on this document. Opinion and estimates offered constitute our judgment and are subject to change without notice, as are statements of financial market trends, which are based on current market conditions. We believe the information provided here is reliable, but do not warrant its accuracy or completeness.

The information provided herein does not constitute an offer of the product incorporated in Ireland, in Switzerland pursuant to the Swiss Federal Law on Financial Services ("FinSA") and its implementing ordinance. This is solely an advertisement pursuant to FinSA and its implementing ordinance for the product. Swiss representative and paying agent: BNP PARIBAS, Paris, Zurich branch, Selnaustrasse 16, 8002 Zurich, Switzerland. The prospectus, articles of association, Key Information Document(s) and annual and semi-annual financial reports of the product may be obtained free of charge from the Swiss representative.

Additional Information/Documentation: A Prospectus is available for PIMCO Funds and UCITS Key Investor Information Documents (KIIDs) (for UK investors) and Packaged retail and insurance-based investment products (PRIIPS) key information document (KIDs) are available for each share class of each the sub-funds of the Company. The Company's Prospectus can be obtained from www.fundinfo.com and is available in English, French, German, Italian, Portuguese and Spanish. The KIIDs and KIDs can be obtained from www.fundinfo.com and are available in one of the official languages of each of the EU Member States into which each sub-fund has been notified for marketing under the Directive 2009/65/EC (the UCITS Directive). In addition, a summary of investor rights is available from www.function com. The summary is available in English. The sub-fund so the Company are currently notified for marketing into a number of EU Member States under the UCITS Directive. PIMCO Global Advisors (Ireland) Limited can terminate such notifications for any share class and/or sub-fund of the Company at any time using the process contained in Article 93a of the UCITS Directive.

PERFORMANCE AND FEES

PERFORMANCE AND FEES Past performance is not a guarantee or a reliable indicator of future results. The "gross of fees" performance figures, if included, are presented before management fees and custodial fees, but do reflect commissions, other expenses and reinvestment of earnings. The "net of fees" performance figures reflect the deduction of ongoing charges. All periods longer than one year are annualized. Investments made by a Fund and the results achieved by a Fund are not expected to be the same as those made by any other PIMCO-advised Fund, including those with a similar name, investment objective or policies. A new or smaller Fund's performance may not represent how the Fund is expected to or may perform in the long-term. New Funds have limited operating histories for investors to evaluate and new and smaller Fund's performance may not represent how the Fund is expected to or may perform in the efficiencies. A Fund may be forced to sell a comparatively large portion of its portfolio to meet significant shareholder redemptions for cash, or hold a comparatively large portion of its portfolio in cash due to significant share purchases for cash, in each case when the Fund otherwise would not seek to do so, which may adversely affect performance. Investments made by a Fund and the results achieved by a Fund are not expected to be the same as those made by any other PIMCO-advised Fund, including those with a similar name, investment objective or policies. A new or smaller Fund's performance may not represent how the Fund is expected to or may perform in the long-term. New Funds have limited operating histories for investors to evaluate and new and smaller Fund's may not attract sufficient assets to achieve investment and trading efficiencies. A Fund may be forced to sell a comparatively large portion of its portfolio to meet significant shareholder redemptions for cash, or hold a comparatively large portion of its portfolio in cash due to significant share purchases for cash, in each case when the Fund otherw

Outlook: Statements concerning financial market trends or portfolio strategies are based on current market conditions, which will fluctuate. There is no guarantee that these investment strategies will work under all market conditions or are appropriate for all investors and each investor should evaluate their ability to invest for the long term, especially during periods of downturn in the market. Outlook and strategies are subject to change without notice. PIMCO GIS Funds: Global Investors Series plc is an umbrella type open-ended investment company with variable capital and is incorporated with limited liability under the laws of Ireland with registered number 276928. The information is not for use within any country or with respect to any person(s) where such use could constitute a violation of the applicable law. The information is intended to supplement information contained in the prospectus for this Fund and must be read in conjunction therewith. Investors should consider the investment objectives, risks, charges and expenses of these Funds carefully before investing. This and other information is contained in the Fund's prospectus. Please read the prospectus carefully before you invest or send money. Past performance is not a guarantee or a reliable indicator of future results and no guarantee is being made that similar returns will be achieved in the future. Returns are not of fees and other expenses and include reinvestment of dividends. The performance data represents past performance and investment return and principal value will fluctuate so that the PIMCO GIS Funds shares, when redeemed, may be worth more or less than the original cost. Potential differences in gerformance figures are due to rounding. The Fund may invest in non-U.S. or non-Eurocone securities which involves potentially higher risks including non-U.S. or non-Euro currency fluctuations and political or economic uncertainty. For informational purposes only. Please note that not all Funds are registered for sale in every jurisdiction

PINCO Europe Ltd (Company No. 2604517, 11 Baker Street, London W1U 3AH, United Kingdom) is authorised and regulated by the Financial Conduct Authority (FCA) (12 Endeavour Square, London E20 1JN) in the UK. The services provided by PINCO Europe Ltd are not available to retail investors, who should not rely on this communication but contact their financial adviser. PIMCO Europe GmbH (Company No. 192083, Seidstr. 24-24a, 80335 Munich, Germany), PIMCO Europe GmbH Hilain Branch (Company No. 10005170963, via Turati nn. 25/27 (angolo via Cavalieri n. 4), 20121 Milano, Italy), PIMCO Europe GmbH Hirsh Branch (Company No. 909462, 57B Harcourt Street Dublin D02 F721, Ireland), PIMCO Europe GmbH UK Branch (Company No. FC037712, 11 Baker Street, London W1U 3AH, UK), PIMCO Europe GmbH Spanish Branch (N.I.F. W2765338E, Paseo de la Castellana 43, Oficina 05-111, 28046 Madrid, Spanj and PIMCO Europe GmbH French Branch (Company No. 918745621 R.C.S. Paris, 50–52 Boulevard Haussmann, 75009 Paris, France) are authorised and regulated by the German Federal Financial Supervisory Authority (BaFin) (Marie- Curie-Str. 24-28, 60439 Frankfurt am Main) in Germany in accordance with Section 15 of the German Securities Institutions Act (WpIG). The Italian Branch, Irish Branch, UK Branch, Spanish Branch and French Branch are additionaily supervised by: (1) Italian Branch: the Commissione Nazionale per le Società e la Borsa (CONSOB) (Giovanni Battista Martini, 3 - 00198 Rome) in accordance with Article 27 of the Italian Consolidated Financial Act; (2) Irish Branch: the Central Bank of Ireland (New Wapping Street, North Wall Quay, Dublin 1 D01 F7X3) in accordance with Article 27 of the Italian consolidated Financial Act; (2) Irish Branch: the Central Bank of Ireland (New Wapping Street, North Wall Quay, Dublin 1 D01 F7X3) in accordance with Article 27 of the Italian consolidated Financial Act; (2) Irish Branch: the Central Bank of Ireland (New Wapping Street, North Wall Quay, Dublin 1 D01 F7X3) in accordance with Article 27 of the Italian Conso